# MEPT Fund

### Portfolio Metrics as of 3Q 2019

\$8.4 billion
\$6.5 billion
22.4%
1.2%
92.8%
337

### Performance Overview

- MEPT posted a third quarter 2019 total return of 1.13% (0.91%, net), which modestly trailed the ODCE index by 18 bps. The Fund's total return consisted of 1.05% income and 0.08% appreciation
- MEPT's 1-year total gross return is 5.55% (4.64%, net), the 3-year total gross return is 6.66% (5.74%, net), and the 5-year total gross return is 8.73% (7.79%, net)

### **Portfolio Highlights**

 In 3Q 2019, MEPT's industrial portfolio continued to generate the majority of Fund appreciation followed by the multifamily portfolio

- The key drivers of appreciation were market rent growth and yield compression across the industrial portfolio, particularly in assets in California, and market rent growth and strong leasing activity at multiple multifamily assets in New York and Seattle
- The Fund's 3Q performance was partially offset by \$7.2 million of depreciation (11 bps) generated by debt mark-tomarket adjustments due to the decline in benchmark interest rates during the quarter
- MEPT's operating portfolio remains wellleased at 92.8%

### Acquisitions

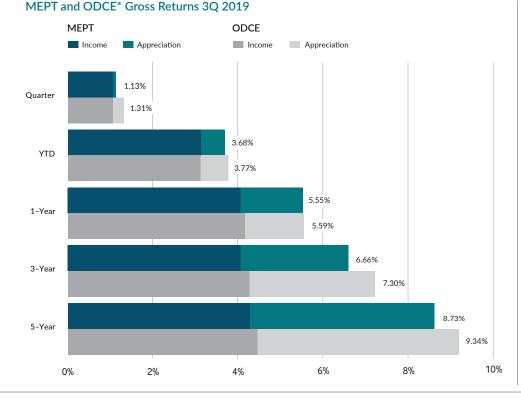
- In 3Q19, MEPT acquired The Five (fka Broadstone Ridge Apartments) [\$68.2MM], a 278-unit multifamily community in Atlanta, GA and 1 Technology Drive [\$33.5MM], an industrial warehouse in Boston, MA
- Additionally, the Fund has a \$109.0MM industrial asset under contract that is expected to close in the fourth quarter

### Dispositions

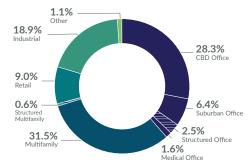
- In 3Q19, the Fund sold two office assets: 600 California Street [\$322.8MM] and 1660 International Drive [\$71.1MM]. In 2019, the Fund has completed \$642.3MM of office dispositions, reducing the Fund's office allocation from 45.3% to 38.9%
- Additionally, the disposition of 600 California reduced the Fund's exposure to WeWork from 2.2% to 0.7% of Fund revenue

### Financing

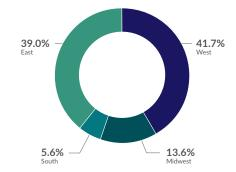
- The Fund's leverage ratio decreased to 22.4% following the maturity of a \$184.2MM property-level loan
- The Fund is in the process of procuring \$400.0MM in the private placement market in two tranches in October: 10year (\$200.0MM, 3.22%) and 12-year (\$200.0MM, 3.32%)



## Allocation by Property Type (GAV)



# Allocation by Region (GAV)



### MEPT 3Q 2019 Fund Level Returns

	Quarter		YTD		1-Year		3-Year		5-Year	
	MEPT	ODCE*	MEPT	ODCE*	MEPT	ODCE*	MEPT	ODCE*	MEPT	ODCE*
Income (Gross)	1.05%	1.05%	3.12%	3.11%	4.05%	4.15%	4.05%	4.26%	4.27%	4.44%
Appreciation	0.08%	0.26%	0.56%	0.65%	1.46%	1.39%	2.53%	2.95%	4.33%	4.74%
Total (Gross)	1.13%	1.31%	3.68%	3.77%	5.55%	5.59%	6.66%	7.30%	8.73%	9.34%
Total (Net)	0.91%	1.08%	3.01%	3.08%	4.64%	4.65%	5.74%	6.34%	7.79%	8.36%

\*Preliminary ODCE returns.

### Multi-Employer Property Trust ("MEPT") - IMPORTANT DISCLOSURES

This material has been prepared solely for the stated recipient and its advisors. It must not be reproduced or shown to beneficiaries or members of the public.

This information is provided to assist you in your consideration of making an investment in **NewTower Trust Company Multi-Employer Property Trust** (the "Fund"). This information is not intended to render any investment advice or recommendations. Your decision as to an investment the Fund must be made by you in consultation with your own advisors. NewTower and its affiliates receive fees for managing the Fund, and therefore cannot provide impartial investment advice or otherwise act as your fiduciary in connection with your investment decision.

This material is for your information only and does not constitute an offer or solicitation to invest in the NewTower Trust Company Multi-Employer Property Trust (the "Fund"). Investment objectives, risks and fees should be carefully considered. All of the information presented is subject to, and is qualified in its entirety by, the more complete information contained in the Declaration of Trust of the Fund and the Participation Agreement and Statement of Compensation relating to the investment by a participant in the Fund. Any decision to invest in the Fund should be made only after reviewing the Declaration of Trust, Participation Agreement and Statement of Compensation in their entirety. This material may not be reproduced or distributed in any manner without the prior written consent of the Fund.

Data provided in this material was prepared by the Fund's trustee, NewTower Trust Company, or by the real estate advisor, BentallGreenOak (U.S.) Limited Partnership ("BentallGreenOak"). Asset values and performance returns set forth in this report are based upon and consistent with the methodologies used for calculating such information described in the current Declaration of Trust. Forward looking statements are subject to change due to investment strategy execution or market conditions, and past performance is not indicative of future results. Other events, which were not taken into account, may occur and may significantly affect performance. Any assumptions should not be construed to be indicative of the actual events that will occur. Some important factors which could cause actual results to differ materially from those projected or estimated in any forward-looking statements include, but are not limited to, the following: changes in interest rates and financial, market, economic, tax, or legal conditions.

Past performance does not indicate how an investment option will perform in the future. Current performance may be lower or higher than the performance shown. Investment return and principal value will fluctuate. An investor's shares, when redeemed, may be worth more or less than their original purchase price. Performance includes the reinvestment of dividends and capital gains.

BentallGreenOak, an SLC Management company, is one of the 30 largest global real estate investment advisors and one of North America's foremost providers of real estate services. The information provided is not intended to provide specific advice, and is provided in good faith without legal responsibility.



**Real Estate Advisor** 



www.bentallgreenoak.com